This book belongs to

-----







## Colouring Tips and Tricks

## **Experiment with Materials**

Try using different materials such as colouring pencils, felt tip pens and crayons, to achieve different effects. Some will give you a stronger appearance where others can appear softer.

Why not do testers on the side using different materials and techniques so that you can compare effects?



## Experiment with Colour

Think about what sort of colour palette you want to use. Try using contrasting colours to create a vibrant image. Keep it simple, or go crazy. Using all the colours of the rainbow can look stunning.


Monica loves to wear pink Colothes and her favourite colour is pink.


Instead of using only one coloured pencil to shade and entire area, try blending two or creating a gradient. Blend colours by overlaying faintly applied layers of each colour.

Even create a pattern within the shape such as stripes, spots or tartan as in Monica's skirt.














## Copy the Character

William

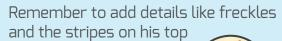
The messy haired, freckly boy, from next door is called William Strange and he knows lots and lots of stuff about pets. I like him. He is the first kid I have ever met who knows more than me about pets.

Draw William in the box so he can join Monica in her adventures.





Try break him down into simples shapes

Heart shaped head










15







There was a table covered with drinks and snacks. Dr Dickson, Miss Appleby and some kids from school (along with their pets) had come. Jessica was there with her green Poodle and even nasty Mark was there with his mangy old dog Fido.











Animal
Budgie
Circus
Dr Dickson
Fearless Fred
Hoop

Jessica Parker Lions Monica Pet Shrink Pink Poison Goo Poodle
Puppy
Sanctuary
Speedy
Unicycles
William



 P F I D S P E E D Y I D R T

 C O S F A N W S E I L E R S

 A Y O U N P I N K A R R K S

 A N P H C U L O L O E F U I

 S R I P T R L S P O U S E I

 P S U M U R I K O A N S O N

 R E K R A P A C I S S E J U

 N L T R R L D O O P R P O

 S C I S Y E L D O O P R P P

 A Y E A H S I R N K L A I O

 K C I O A R P D G I N E S D

 S N L E F Y C N O I S R O E



Going Home Fearless Fred said "I have a plan". We clapped our hands with joy and then he said, "I'll drive you home". He drove really slowly and lots of cars kept beeping their horns at us. His hair blew in the wind and he sang a sad little song to himself in lion taming language. 31 30







www.saintedmedia.com

© Sainted Media 2014